

MATCH THE WORD TO THE PICTURE

Draw a line from each picture to the word that best describes it!

医克克克氏征 化连克克克 计可以存储器 医克克克氏管 医克克克克 医克克克氏管 医克克克氏管 医克克克氏管 医二十二氏

Scary

Magical

Furry

Yummy


Stormy











FIND THE CUTOUT CHARACTERS

The cutout characters from the story have wandered off. Help find all **ten** so she can finish baking her book!








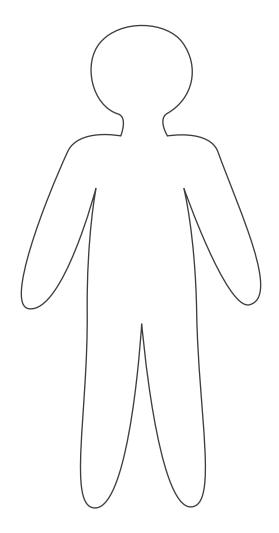






CREATE YOUR OWN CHARACTER

Imagine you're baking your very own book—now think about who your main character would be! Color in the outline below to show what the character looks like. And don't forget to give them a name!



Name:









CHARACTER MAZE


Get the characters into their story!











BAKE YOUR OWN STORY

Teach the children how to bake their own books with the activity below! We've provided two story outlines: one funny/spooky story and one happy/sad story. Have the children circle the word that fits best with the kind of story they are trying to create.

Funny

Once upon a time, a **clown/ghost** went to their first day of school. They met their teacher, and the teacher said "Knock knock!"/"Boo!" All of the students laughed/jumped. At the end of the day, the **clown/ghost** was very happy/scared.

Spooky

Once upon a time, a **clown/ghost** went to their first day of school. They met their teacher, and the teacher said "Knock knock!"/"Boo!" All of the students laughed/jumped. At the end of the day, the **clown/ghost** was very happy/scared.

Happy

Once upon a time, a boy went to his first day of school. He met his teacher, who had **found/lost** her puppy. The teacher said **"Yay!"/"Oh no!"** At the end of the day, the boy was very **glad/gloomy**.

Sad

Once upon a time, a boy went to his first day of school. He met his teacher, who had **found/lost** her puppy. The teacher said **"Yay!"/"Oh no!"** At the end of the day, the boy was very **glad/gloomy**.





