How catch CLASSROOM to Club STARTER PACK

How to Catch a MONSTER



Printable activities and worksheets for kindergarten classroom age and above.

Includes:

- Vocabulary Matching Cut-Out Cards
- Story Map Worksheet
- How Would You Catch the Monster?
- Describe the Monster
- Draw Your Own Trap
- Word Search
- Punctuation Worksheet

 (\mathbf{f})

(O)@sourcebookskids

How to Catch a MONSTER

Vocabulary Matching

Cut out the cards and match the image to the vocabulary word on the next page!




Ho

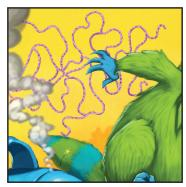
















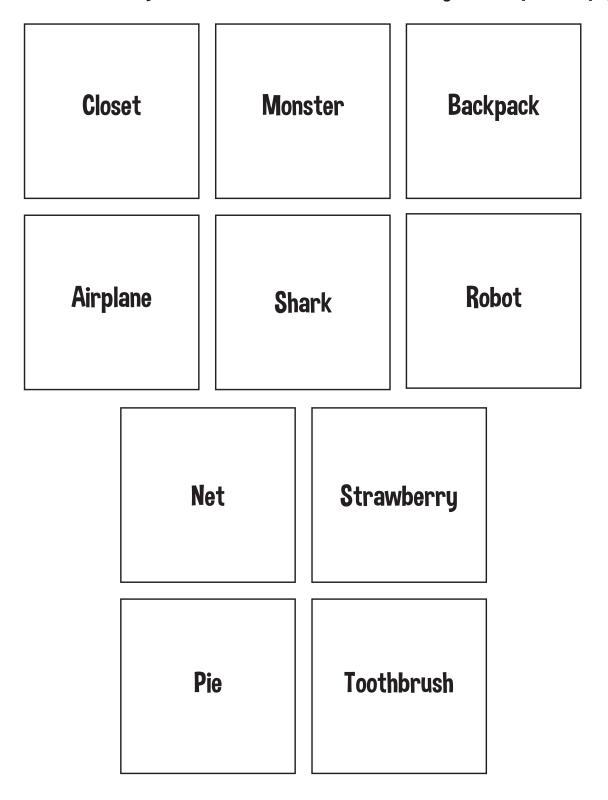




f t 9 @ esourcebookskids

Catch How to Catch a MONSTER How **Vocabulary Matching**

Cut out the vocabulary word cards and match them to the images on the previous page!







Let's create a story map for *How to Catch a Monster*! Write or draw in the boxes below.

Name:_____

Characters	Setting
Problem	Solution



 $(\mathbf{f})(\mathbf{t})$



Draw or write out the steps you would take to catch the monster.

Name:_____

First	Next
Then	Last




(f)(t)()



Fill in what you learned about monsters after you read *How to Catch a Monster*.

Appearance











sourcebooks wonderland

f t 9 @ esourcebookskids



How would you catch the monster? Draw your trap below.



ft 900@sourcebookskids

How catch How to Catch a MONSTER

Monster Word Search

Find the words!

	J	Ο	А	Ο	D	S	V	S	Μ	V	Т	Κ	А	Y	Μ	Т	Ν	Ζ
`	Y	G	А	V	Т	V	Т	V	А	Κ	G	D	R	Κ	0	А	Μ	Н
I	В	Х	W	J	0	0	С	I	С	G	Y	Ν	Т	Ζ	Ν	Е	Q	U
(С	J	Е	D	Е	L	0	L	С	R	0	Κ	А	С	S	С	Н	Х
I	R	R	S	Ρ	J	Ζ	С	Т	А	Κ	Ζ	Ν	Н	Ζ	Т	0	С	D
	E	U	0	Е	D	Х	G	А	Н	W	Y	В	Е	W	Е	А	Μ	J
/	Ą	А	Μ	Ν	Ι	Ν	J	А	Ν	Ρ	S	Μ	R	Е	R	Ν	D	Y
	Т	Y	Е	Ζ	В	Т	Ο	Ρ	Μ	0	А	Q	0	А	Т	D	Q	Т
I	U	S	G	Н	R	G	0	Ζ	V	Ζ	Ρ	S	V	W	V	0	D	Н
l	R	Y	L	U	Μ	Ρ	F	В	Y	D	Ρ	Ι	Т	Q	Ν	L	R	W
	E	S	В	Μ	D	G	U	Е	С	Ρ	Ν	U	Е	Е	А	G	А	Q
1	Ν	R	0	А	R	U	0	Ρ	Ρ	V	D	Q	Ν	Ι	V	Ρ	Q	V

Ninja Hero	Creature Awesome	Monster Claws
Roar	Volcano pie	
Sticky	Toothpaste	

ft ()@@sourcebookskids



Read the sentences from *How to Catch a Monster* below and add the punctuation.

Name:

- 1. So now Im feeling brave and strong and full of courage too!
- **2.** See theres a monster in my closet with claws and teeth and hair.
- **3. Ill catch him in my super sticky ninja nabbing net!**
- **4. We play for hours and have such fun and eat Volcano Pie!**
- 5. Ill give him every trick lve got.

(O))@sourcebookskids



Punctuation Worksheet Key

- **1.** So now I'm feeling brave and strong, and full of courage, too!
- **2.** See, there's a monster in my closet, with claws and teeth and hair.
- **3. I'll catch him in my super-sticky ninja-nabbing net!**
- **4. We play for hours, and have such fun, and eat Volcano Pie!**
- 5. I'll give him every trick I've got.

sourcebooks

((O))@sourcebookskids



Visit the Catch Club online at howtocatchclub.com for:

- A sign-up for the exclusive Catch Club email newsletter for downloadable activities and sneak peeks at new How to Catch books
 - Downloadable crafts and recipes
 - Videos from Adam Wallace
 - Games and contests
 - And more!

t) 🔊 🗿 @sourcebookskids

sourcebooks wonderland